

g. How many bars of music are performed in this

piece of music?









- a. Name the ornament used in bar 1 on the music.
- _____
- b. This piece of music is in the key of F Major.
 What chord is created in bar 3 of the music?
- c. Name the ornament used in bar 5 of the music.
- _____
- d. Describe what happens in bar 7 of the music.
- _____

e. What effect happens in the last bar?

- _____
- f. Mark with an A an example of an ANACRUSIS.
- ____
- h. On the stave below, re-write bars 3 and 4 one octave lower on the bass clef.

6. Look at the rhythmic concepts below and rearrange into the co slowest to fastest:-					correct order fr	om		
	Slowest to tast	ANDANTE	ALLEGRO	AD	AGIO			
			 		 			
7.	7. Place the following dynamic markings in order from softest to loudest:-							
		p mf	pp	ff	f			
								
8.	Give the meaning	ng of the dynamic	sf					
9.	Insert the follo	owing Key Signatur	es.					
	•							
=								
	C Major	F Majo	r 6	3 Major	A Mino	or		
10	. Explain the foll	owing musical dire	ctions:-					
	CRESCENDO	-			 			
	DIMINUENDO	_	 					
11. Explain the following effect on music:-								
	ACCELERANDO	_						
	RALLENTANDO	o _						

12. Re-write the following passage one octave lower in the Bass Clef.



13. Re-write the following passage one octave lower in the Bass Clef.




14. Re-write the following passage at the same pitch on the Bass Clef.



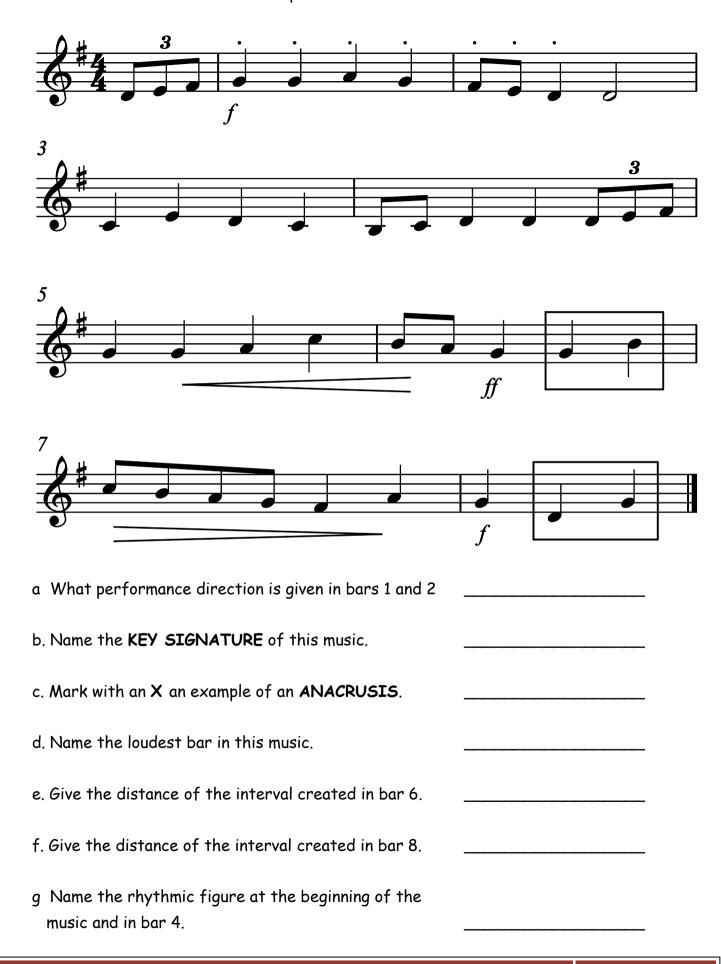
15. Re-write the following passage one octave lower on the Bass Clef.





h. Re-write the music in bars 7 -8 at the same pitch on the Bass Clef below.

•	





- a Name the KEY SIGNATURE used in this music.
- b. Circle one group of semiquavers.
- c. Place a bracket over an example of a SEQUENCE.
- d. Insert the missing BAR LINES on lines 3 and 4.
- e. Name the two quietest notes in this piece of music.
- f. Insert a tempo marking at the appropriate place in order for the music to be performed at a 'fast' pace.
- g Name the distance between the final two notes.

19. Complete the following table by inserting the missing information.

Note	Name	Rest	Value
	semíquaver		
) ,			
	paíred quaver		
			11/2
o			
			3
O			




- a. The Key Signature in this piece should be F Major.

 Insert the key signature at the appropriate places.
- b. What music concept describes bars 1 and 2?
- c. Name the distance of the interval boxed in bar 5.
- d. Name the Ornament used in bar 8.
- e. Mark with an X an example of an ANACRUSIS.
- f. What expression marking is found in the last bar?
- g Circle an example of a Descending Scale.



- a. Name the distance of the interval boxed in bar 1.
- b. The key of the music is G Major.

 Insert the key signature at the appropriate place.
- c. Name the note maked with an 'X'.
- d. Insert the correct symbol to show the volume getting louder from bar 3.
- e. Insert the correct symbol to show the volume getting quieter from bar 6.
- f. Insert the correct dynamic marking for bars 5 and 6.
- g Insert the correct Time Signature at the appropriate place.
- h Make with an 'X' an example of an ANACRUSIS.
- i Re-write the second line one octave lower on the Bass Clef below.




Insert the missing BAR LINES at the appropriate places. The music is in 4/4.



23. Look at the following piece of music.

Insert the missing BAR LINES at the appropriate places. The music is in 3/4



24. Look at the following piece of music.

Insert the missing BAR LINES at the appropriate places. The music is in 4/4.



Insert the missing BAR LINES at the appropriate places. The music is in 6/8.




26. Look at the following piece of music.

Insert the missing BAR LINES at the appropriate places. The music is in 4/4.



27. Look at the following piece of music.

Insert the missing BAR LINES at the appropriate places. The music is in 6/8.



28. Look at the following music.

Name in full the notes shown on the BASS CLEF.



29. Look at the following music.

Name in full the notes shown on the BASS CLEF.



30. Look at the following music.

Name in full the notes shown on the BASS CLEF.



31. Look at the following music.

Name in full the notes shown on the BASS CLEF.



Note below if the music is in SIMPLE TIME or COMPOUND TIME.



33. Look at the following piece of music.

Note below if the music is in SIMPLE TIME or COMPOUND TIME.



34. Look at the following piece of music.

Note below if the music is in SIMPLE TIME or COMPOUND TIME.



Higher Music - Musical Literacy: DMG 2011

Note below if the music is in SIMPLE TIME or COMPOUND TIME.



36. Look at the following piece of music.

Insert the Time Signature and note below if the music is in **SIMPLE TIME** or **COMPOUND TIME**.



Insert the Time Signature and note below if the music is in **SIMPLE TIME** or **COMPOUND TIME**.






38. Look at the music below.

You must name the **KEY SIGNATURE** and then name each of the following chords I, IV, V or VI..

Key Signature is _____



Chords _____

39. Look at the music below.

You must name the **KEY SIGNATURE** and then name each of the following chords I, IV, V or VI..

Key Signature is _____



Chords _____

You must name the **KEY SIGNATURE** and then name each of the following chords I, IV, V or VI..

Key Signature is _____




Chords _____

41. Look at the music below.

You must name the **KEY SIGNATURE** and then name each of the following chords I, IV, V or VI..

Key Signature is _____




Chords _____

42. Look at the music below.

Decide if the distance between the notes is a TONE or a SEMITONE. (T or S).



Decide if the distance between the notes is a **TONE** or a **SEMITONE**. (T or S).



44. Look at the music below.

Decide if the distance between the notes is a **TONE** or a **SEMITONE**. (T or S).



45. Look at the music below.

Decide if the distance between the notes is a TONE or a SEMITONE. (T or S).



46. Look at the music below.

Decide if the distance between the notes is a **TONE** or a **SEMITONE**. (T or S).



Insert one or more **RESTS** at the places marked with an \mathbf{X}' to make the music complete.



48. Look at the music below.

Insert one or more **RESTS** at the places marked with an \mathbf{X}' to make the music complete.



Insert one or more **RESTS** at the places marked with an \mathbf{X}' to make the music complete.



50. Look at the music below.

Insert one or more **RESTS** at the places marked with an ${\bf 'X'}$ to make the music complete.



51. Look at the music below.

Insert one or more **RESTS** at the places marked with an \mathbf{X}' to make the music complete.



Insert the correct CHORD I, IV, V or VI in each of the boxes above the music.

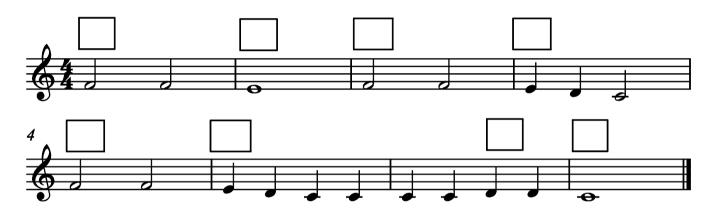
Ths Key is F Major



53. Look at the music below.

Insert the correct CHORD I, IV, V or VI in each of the boxes above the music.


Ths Key is C Major



54. Look at the music below.

Insert the correct **CHORD** in each of the boxes above the music.

Ths Key is G Major



Insert the correct **CHORD** in each of the boxes above the music.

Ths Key is C Major



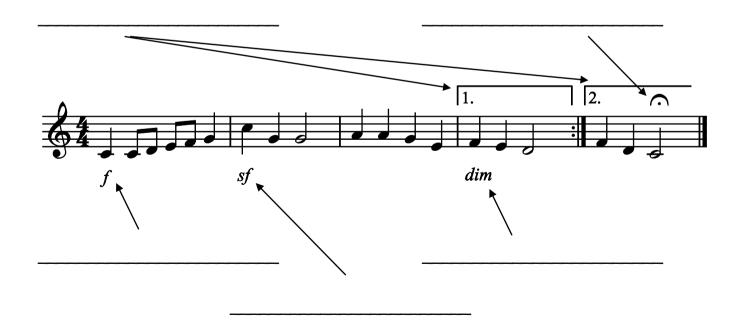
56. Look at the music below.

Insert the correct **CHORD** in each of the boxes above the music.


Ths Key is C Major




57. Name the following signs and symbols:-




58. Name the following signs and symbols.



59. Name the following signs and symbols.





- a Insert the correct TIME SIGNATURE at the appropriate place in the music.
- b. Describe the dynamic used in bar 1.
- c. Circle an example of an interval of a 4th,
- d. Describe the dynamic used in bar 4.
- e. Place an 'S' over an example of a SEMITONE.
- f. Name the ACCIDENTALS used in bar 7.

g Place a tempo marking on the music indicating a slow pace.





- a. Insert the correct Time Signature at the appropriate place in the music.
- b. Place (4th) over an example of an interval with the distance of a 4th.
- c. Place 1^{st} and 2^{nd} Time Bar endings over the final two bars.
- d. Mark with an 'X' an example of an ANACRUSIS.
- e. Place (3^{rd}) over any example of an interval with the distance of a 3^{rd} .
- f. Place 'S' over any example of a SEMITONE.
- g. Place a tempo marking at the beginning of the music to indicate a 'fast' speed.
- h. Is this music in SIMPLE or COMPOUND time?



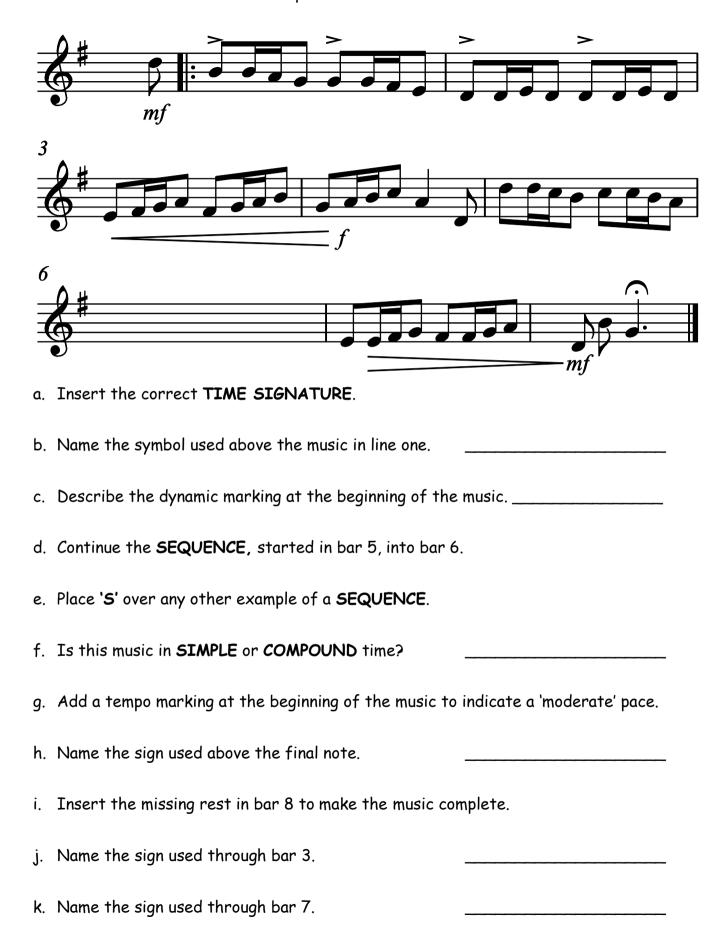
- a. Complete the ASCENDING scale in bar 3 using the quavers given.
- b. Insert the missing rest in bar 4 to complete the music.
- c. The key is F major. Insert the correct chords, I, IV, V or VI in the boxes above bar 7.
- d. Insert a sign at bar 8 to indicate a repeat.
- e. Insert a tempo marking at the beginning of the music to indicate a 'slow' pace.
- f. Name the distance of the interval created by the first two notes of the music.

 $g.\$ Re-write the last 3 bars of the music **one octave lower** on the Bass Clef.





- a. Insert the correct TIME SIGNATURE at the appropriate place on the music.
- b. Name the distance of the interval created by the boxed notes in bar 1.
- c. Give the letter name of each of the 3 notes marked with 'X' in bar 4.
- d. Insert a repeat sign in bar 4.
- e. Insert a 2nd time bar to make the music complete.
- f. Name the KEY SIGNATURE used in this music.
- g. Insert a tempo marking to indicate the music is to be played at a 'moderate' pace.
- h. Circle any other example of an interval of a 3rd on the music.
- i. What interval is created by the final two notes on the music.
- j. How many bars in total will be performed in this piece of music.
- k. What is the dynamic marking at the beginning of the music?





- a. Insert the correct TIME SIGNATURE.
- b. The the interval created in bar 1 of the music.

- c. Name the rhythmic effect used throughout this music.
- d. Look at bars 1-2 and 3-4. Is the music in bar 3-4 one **TONE** or one **SEMITONE** above the music in bar 1-2?
- _____
- e. Insert the correct sign to make the music 16 bars long.
- _____
- f. Add a $\ensuremath{\mathsf{TEMPO}}$ marking at the beginning of the music to indicate a 'slow' pace.
- g. Place a 'S' over an example of a SEMITONE.
- h. Describe the 3 dynamic markings used in this piece:

mf ______

f ______

ff _____